there are many hazards that may affect the performance of the equipment and corresponding safety precautions that have to be observed during equipment utilization, especially:

- trailing or looping of cable or lifelines over sharp edges,
- any defects like cutting, abrasion, corrosion,
- climatic exposure,
- pendulum falls,
- extremes of temperature,
- chemical reagents,
- electrical conductivity.

personal protective equipment must be transported in the package (e.g.: bag made of moisture-proof textile or foil bag or cases made of steel or plastic) to protect it against damage or moisture.

the equipment can be cleaned without causing adverse effect on the materials in the manufacture of the equipment. For textile products use mild detergents for delicate fabrics, wash by hand or in a machine and rinse in water. Plastic parts can be cleaned only with water. When the equipment becomes wet, either from being in use or when due cleaning, it shall be allowed to dry naturally, and shall be kept away from direct heat. In metallic products some mechanic parts (spring, pin, hinge, etc.) can be regularly slightly lubricated to ensure better operation.

Other maintenance and cleaning procedures should be adhered to detailed instructions stated in the manual of the equipment. personal protective equipment should be stored loosely packed, in a well-ventilated place, protected from direct light, ultraviolet degradation, damp environment, sharp edges, extreme temperatures and corrosive or aggressive substances.

IT IS THE RESPONSIBILITY OF THE USER ORGANISATION TO PROVIDE THE IDENTITY CARD AND TO FILL IN THE DETAILS REQUIRED.

THE IDENTITY CARD SHOULD BE FILLED IN BEFORE THE RIST USE BY A COMPETENT PERSON, RESPONSIBLE INTHE USER ORGANIZATION FOR PROTECTIVE EQUIPMENT.

ANY INFORMATION ABOUT THE EQUIPMENT LIKE PERIODIC INSPECTIONS, REPAIRS, REASONS OF EQUIPMENTS WITHDRAWN FROM USE SHALL BE NOTED INTO THE IDENTITY CARD BY A COMPETENT PERSON.

THE IDENTITY CARD SHOULD BE STORAGED DURING A WHOLE PERIOD OF EQUIPMENT UTILIZATION.

DO NOT USE THE EQUIPMENT WITHOUT THE IDENTITY CARD.
ALL RECORDS IN THE IDENTITY CARD CAN BE FILLED IN ONLY BY A COMPETENT PERSON.

WARDAMA IDENTIT CARD					
MODEL AND TYPE OF EQUIPMENT					
REF. NUMBER					
SERIAL NUMBER	date of manuf.				
USER NAME					
DATE OF PURCHASE	DATE OF PUTTING INTO OPERATION				

Periodic examination and repair history						
	DATE	REASON FOR ENTRY PERIODIC EXAMINATION OR REPAIR	DEFECTS NOTED, REPAIRS CARRIED OUT AND OTHER REVELANT INFORMATIONS	NAME AND SIGNATURE OF COMPETENT PERSON	PERIODIC EXAMINATION NEXT DUE DATE	
1						
2						
3						
4						

PROTEKT, 93-403 LODZ, ul. Starorudzka 9, POLLAND, TEL: (48 42) 680 20 83, FAX: (48 42) 680 20 93 www.protekt.com.pl Notified body, at which the European certification
was performed and which supervises
the production of the equipment:
APAVE SUDEUROPE SAS - BP 193 - 13322 MARSEILLE CEDEX 16 - FRANCE

Instruction Manual

CE 0082 EN 795:2012 Ref.: AT191

Notified body, which supervises the production of the equipment: APAVE SUDEUROPE SAS - CS60193 - 13322 MARSEILLE CEDEX 16 - FRANCE



Anchor device AT191 is a component of personal protective equipment against falls from a height. It is used to connect fall arrest devices to the structural anchor point. Anchor device AT191 conforms the standard EN 795 type B - protection against falls from a height-Anchor devices.

Anchor device AT 191 is appropriate for a single person use only.

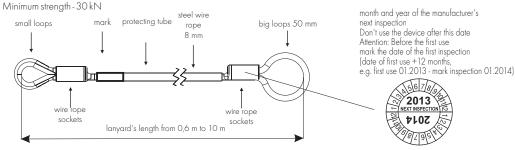
CONSTRUCTION

Cable is made of steel wire rope of diameter 8 mm

rope lay: 7x19,

material: Stainless steel ANSI 316

The cable can be manufactured of length from 0,6 m to 10 m.



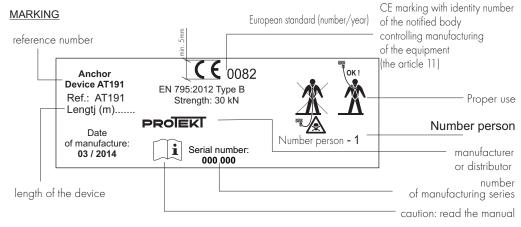
TIME OF USAGE

Anchor device can be used for 5 years. After this period device must be made a subject to detailed manufacturer's control. The control can be carried out by:

- manufacturer
- or person recommended by manufacturer
- or company recommended by manufacturer.

During the control will be established time of usage till next fabric control

The rope must be withdrawn from use immediately and destroyed when it have been used to arrest a fall.



According to European standard EN 365:2004 and EN 795:2012 + Type B a requirement to check the legibility of the product markings

PROTEKT 93-403 ŁÓDZ ul. Starorudzka 9 POLAND TEL/FAX: (0 42) 683 03 21; 683 03 22



ATTACHING ANCHOR DEVICE AT191

Put anchor device AT 191 around a construction element (structural anchor point)

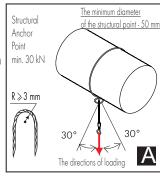
ATTENTION: The minimal radius of the construction element must be 3 mm without sharp edges - drawing A

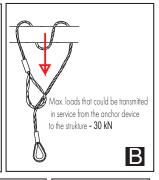
.It is allowed to put a anchor device AT 191 around the construction element few times to shorten the length of a lanyard - drawing B Connect a fall arrest device (e.g. retractable type fall arrester, guided type fall arrester etc.) to the rope's snap hook - drawing C

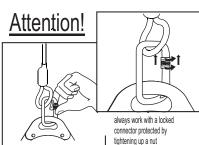
It must be taken into consideration that during using connecting rope an additional distance "X" appears between structural anchor point to which the lanvard is connected and fall arrest device drawing D

This distance may influence functioning of fall arrest device, its position, and fall arrest distance. All calculations concerning safety of working place, fall arrest distance, free distance below working level must take into account this additional distance. The fall arrest device must be situated above the level of attachement point of a harness to which is connected. It is strictly forbidden to connect fall arrest device that its position is below a level of harness attachment point - drawing E

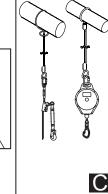
The deflection point does not exceed 5 mm. Check clearance beneath the user!!!

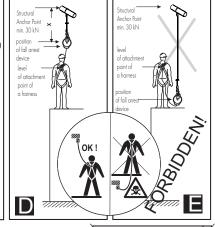




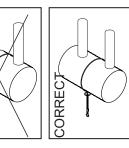


NCORRECT

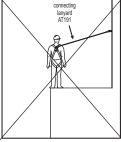




The structural anchor point should be situated above the working place and the shape of the structural anchor point should not let selfacting disconection of the lanyard. Minimal static strenath of structural anchor point shall be 30 kN.



ATTENTION: Anchror device AT 191 shall not be used alone as a fall arrest device



BASIC PRINCIPLES OF USE

- Before installing the anchor point, read this manual and strictly adhere to its recommendations.
- This manual must always be available for the installer or operator of the anchor point.
- The anchor point can be installed only by persons with appropriate knowledge and experience in this field, in particular the knowledge of the EN795 standard, the knowledge of anchor installation in accordance with the guidelines of their manufacturers and the knowledge of this manual. The installed anchor point must be checked (approved) by a person competent in this area (e.g. an engineer or a qualified designer), who must also check the construction the building at the attachment point in terms of its strength.
- The constructor of the anchor point is entirely responsible for its installation. Neither the manufacturer nor the distributor is responsible for careless or inconsistent with the recommendations assembly. Upon request, the manufacturer and/or distributor provide all necessary technical information concerning the product, its assembly technology, inspection and the product's declaration of conformity.
- The personal protective equipment used with the anchor point must be attached using a connector compliant with EN362, taking into account the recommendations contained in the instructions for use of this equipment.
- AT191 must only be used for the attachment of personal protective equipment against falls from a height, in accordance with EN795 type B, in such a way that the created protective system complies with EN363 standards.

- In the case of the installation in materials other than those specified in this manual (e.g. in wood) the calculations checking the compliance of the strenath of the attachment with EN795 must be commissioned to a qualified designer.
- It is forbidden to use the anchor point with apparent defects (corrosion, cracks, deformation).
- It is forbidden to use the anchor point, which was involved in arresting a fall.
- 10. It is forbidden to attach more than one person.
- 11. Using the anchor point for hoisting loads is forbiden.
- 12. Unauthorized modifications of the device are forbidden.
- 13. During the installation, the protective system must be planned in such a manner that the anchor point is located above the user.
- In the protection system limiting force of fall below < 6 kN has fo be used for example retractable fall arrester or lanyard with energy absorber.

Using the anchor device AT 191 in connection with fall arrest system must be compatibile with use instructions of the fall arrest systems and obligatory standards: - EN 361 - for safety harness:

- EN 353-2, EN 355, EN 360-for fall arrest equipment.
- -EN 362 for the connectors.
- -FN 795 for anchorages.

THE ESSENTIAL PRINCIPLES FOR USERS OF PERSONAL PROTECTIVE EQUIPMENT AGAINST FALLS FROM A HEIGHT

personal protective equipment shall only be used by a person trained and competent in its safe use.

personal protective equipment must not be used by a person with medical condition that could affect the safety of the equipment user in normal and emergency use

a rescue plan shall be in place to deal with any emergencies that could arise during the work.

it is forbidden to make any alterations or additions to the equipment without the manufacturer's prior written consent.

any repair shall only be carried out by equipment manufacturer or his certified representative.

personal protective equipment shall not be used outside its limitations, or for any purpose other than that for which it is intended

personal protective equipment should be a personal issue item.

before use ensure about the compatibility of items of equipment assembled into a fall arrest system. Periodically check connecting and adjusting of the equipment components to avoid accidental loosening or disconnecting of the components.

it is forbidden to use combinations of items of equipment in which the safe function of any one item is affected by or interferes with the safe function of

before each use of personal protective equipment it is obligatory to carry out a pre-use check of the equipment, to ensure that it is in a serviceable condition and operates correctly before it is used.

during pre-use check it is necessary to inspect all elements of the equipment in respect of any damages, excessive wear, corrosion, abrasion, cutting or incorrect acting, especially take into consideration:

- in full body harnesses and belts buckles, adjusting elements, attaching points, webbings, seams, loops;
- in energy absorbers attaching loops, webbing, seams, casing, connectors;
- in textile lanyards or lifelines or guidelines rope, loops, thimbles, connectors, adjusting element, splices;
- in steel lanyards or lifelines or guidelines cable, wires, clips, ferrules, loops, thimbles, connectors, adjusting elements;
- in retractable fall arresters cable or webbing, retractor and brake proper acting, casing, energy absorber, connector;
- in guided type fall arresters body of the fall arrester, sliding function, locking gear acting, rivets and screws, connector, energy absorber;
- in connectors main body, rivets, gate, locking gear acting.

after every 12 months of utilization, personal protective equipment must be withdrawn from use to carry out periodical detailed inspection. The periodic inspection must be carried out by

a competent person for periodic inspection. The periodic inspection can be carried out also by the manufacturer or his authorized representative. In case of some types of the complex equipment e.g. some types of retractable fall arresters the annual inspection can be carried out only by the manufacturer or his authorized representative.

regular periodic inspections are the essential for equipment maintenance and the safety of the users which depends upon the continued efficiency and

during periodic inspection it is necessary to check the legibility of the equipment marking.

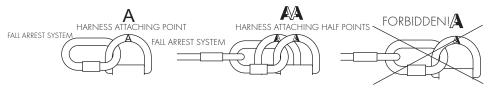
it is essential for the safety of the user that if the product is re-sold outside the original country of destination the reseller shall provide instructions for use, for maintenance, for periodic examination and for repair in language of the country in which the product is to be used.

personal protective equipment must be withdrawn from use immediately when any doubt arise about its condition for safe use and not used again until confirmed in writing by equipment manufacturer or his representative after carried out the detailed inspection.

personal protective equipment must be withdrawn from use immediately and destroyed when it have been used to arrest a fall.

a full body harness (conformed to EN 361) is the only acceptable body holding device that can be used in a fall arrest system.

in full body harness use only attaching points marked with big letter "A" to attach a fall arrest system. Marking like "A/2" or a half of "A" means the necessity of attaching a fall arrest system to both attaching points together simultaneously. It is strictly forbidden to attach a fall arrest system to the single attaching point marked "A/2" or a half of "A". See drawings below:



the anchor device or anchor point for the fall arrest system should always be positioned, and the work carried out in such a way, as to minimise both the potential for falls and potential fall distance. The anchor device/point should be placed above the position of the user . The shape and construction of the anchor device/point shall not allowed to self-acting disconnection of the equipment. Minimal static strength of the anchor device/point is 30 kN. It is recommended to use certified and marked structural anchor point complied with EN795.

it is obligatory to verify the free space required beneath the user at the workplace before each occasion of use the fall arrest system, so that, in the case of a fall, there will be no collision with the ground or other obstacle in the fall path. The required value of the free space should be taken from instruction manual of used equipment.